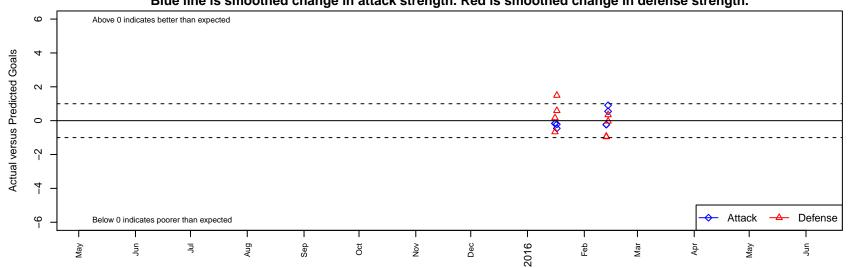
## **Montana United B98**

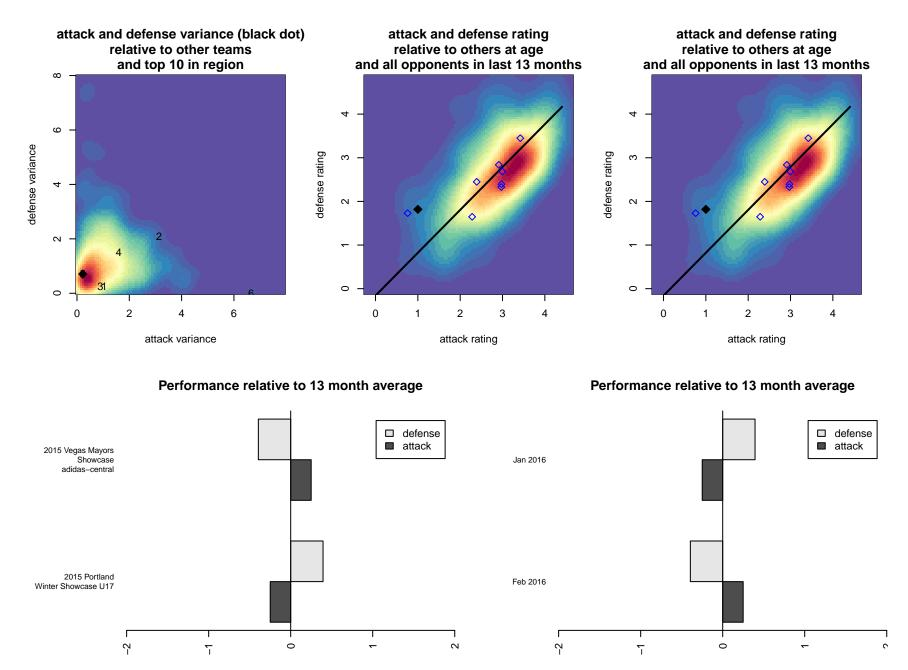
, MT B98 total strength=1207 attack=2.72 defense=6.16 alt names used: Montana United MONTANA UNITED 2 Venues played: 2015 Portland Winter Showcase U17 2015 Vegas Mayors Showcase adidas–central

Montana United B98

Dots are actual minus expected GF (blue circles) and GA (red triangles).

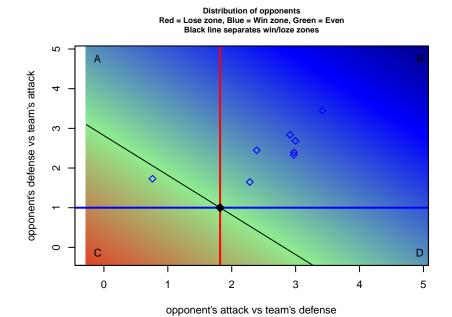
Blue line is smoothed change in attack strength. Red is smoothed change in defense strength.





average number of goals per game relative to expected

average number of goals per game relative to expected



olot. A=Neither has attack advantage, B=Opponent has both attack and defense advantage, C=Opponent has both attack and defense disadvantage, D=Both have

date	home		away		venue	pred.home	pred.away
2016-02-14	NSYSL Mobsters B98	5	Montana United B98	1	2015 Vegas Mayors Showcase adidas-centra	4.97	0.09
2016-02-14	South Burnaby Metro Timbers 1999B	0	Montana United B98	1	2015 Vegas Mayors Showcase adidas-centra	0.34	0.45
2016-02-13	Chicago Fire Juniors South B98	4	Montana United B98	0	2015 Vegas Mayors Showcase adidas-centra	3.07	0.22
2016-02-13	Montana United B98	0	Classics Elite B98	4	2015 Vegas Mayors Showcase adidas-centra	0.24	3.04
2016-01-17	Montana United B98	0	Eastside Timbers Black B98	0	2015 Portland Winter Showcase U17	0.46	1.49
2016-01-17	ETFC Juventus B98	1	Montana United B98	0	2015 Portland Winter Showcase U17	1.59	0.21
2016-01-16	Montana United B98	0	SSC Shadow A B98	4	2015 Portland Winter Showcase U17	0.16	3.34
2016-01-16	Whatcom Rangers Gold B98	3	Montana United B98	0	2015 Portland Winter Showcase U17	3.16	0.17